## LA MEDITERRANEA VERSO IL 2030

Studi e ricerche sul patrimonio storico e sui paesaggi antropici, tra conservazione e rigenerazione



a cura di Marina Mistretta, Bruno Mussari, Adolfo Santini

# Risparmio energetico negli edifici mediante adozione di eco materiali e tecniche di Bio Edilizia.

Mariangela Musolino, Alessandro Malerba, Pierfrancesco De Paola, Carmelo Maria Musarella

mariangela.musolino@unirc.it, malerbale@gmail.com, pierfrancesco.depaola@unina.it, carmelo.musarella@unirc.it

Obiettivo. L'obiettivo di ridurre i sovra consumi energetici negli edifici e promuovere le città post-carbone può essere raggiunto adottando diverse misure ad opera di individui, imprese, costruttori, governi. L'isolamento termico degli edifici, o "passivazione" risulta essere uno dei più importanti investimenti per raggiungere questi risultati.

Metodi e Soluzioni. L'isolamento termico (o "passivazione") può essere realizzato con pannelli di sughero, che è un materiale naturale e rinnovabile. Esso stesso è il risultato dell'eliminazione (sequestration) della CO<sub>2</sub>. Non solo, è un depositi di C. Può quindi efficacemente contribuire a realizzare concretamente lo Post Carbon City migliorando l'isolamento ed eliminando lo spreco di energia. Ampliare le aree occupate da sugherete aumenta in modo permanente l'assorbimento e la eliminazione definitivo ovvero il sequestro della CO<sub>2</sub>.

Risultati e Benefici. Solo alcúni dei primi benefici derivanti dalla policy integrata natura-based sopra sintetizzata.

(a) La CO<sub>2</sub> non solo si sequestra e si elimina dall'atmosfera ma addirittura viene utilizzata dalle sughere per crescere e per produrre il sughero; (b) Si rendono disponibili nuovi quantitativi di sughero grezzo, come materia prima versatile; (b) Utilizzando i lavorati per la passivazione dei Bio Edifici Verdi, non solo si risparmia energia, ma anche si abbattono le conseguenti emissioni di CO<sub>2</sub>.

THE MEDITERRANEA TOWARDS 2030 STUDIES AND RESEARCH ON HISTORICAL HERITAGE AND ANTHROPIC LANDSCAPES, CONSERVATION AND REGENERATION

www.archistor.unirc.it

ArcHistoR EXTRA 6 (2019)

ISSN 2384-8898

Supplemento di ArcHistoR 12/2019 ISBN

978-88-85479-08-1



DOI: 10 1/622/AUD102

DOI: 10.14633/AHR1

# Building Efficiency Adopting Ecological Materials and Bio Architecture Techniques

Mariangela Musolino, Alessandro Malerba, Pierfrancesco De Paola, Carmelo Maria Musarella

Planet and mankind are facing the extreme risk of ecological crisis caused by Global Warming, a consequence of severe Climate Change on the Earth, originated by pollution and fossil energy over burning.

Hundreds of scientists have been working hard setting up systematic knowledge and incontestable proofs concerning the extreme risk of the present negative ecological trends, collected in several Reports<sup>1</sup> of the IPCC, Inter - governmental Panel for Climate Change.

Following directions of IPPC, hundreds of country governments try to tackle pending environmental disaster, pledging to lower down planet global warming by emission mitigation during the decades following. Consequently, governments signed Kyoto Protocol (1997: 144 countries over 192) and Paris Agreement (2016; signatories: 195).

Additionally, to tackle, mitigate and solve climate change tragedy and prevent potential Planet destruction, world leaders adopted (2015) the "United Nations 2030 Agenda for Sustainable

The authors contributed equally to the article. The introductory paragraph; Research Problem; Research Methodology are to be attributed to Mariangela Musolino. The paragraphs Aim of Research...; Compare Building Energy...; Estimate of Energy Consumption... are to be attributed to Alessandro Malerba. The paragraphs Cost of Cork...; Results are to be attributed to Pierfrancesco De Paola. The paragraph Conclusions is to be attributed to Carmelo Maria Musarella.

1. IPCC 1990; IPCC 1995; IPCC 2001; IPCC 2007; IPCC 2014; IPCC 2018.

# ArcHistoR

Development", encompassing "17 Sustainable Development Goals" or "17 SDGs". The Goal 13 is devoted to: *Take urgent action to combat climate change and its impacts*.

Specific sub Goal 13.01. is devoted to: *Strengthen resilience and adaptive capacity to climaterelated hazards and natural disasters in all countries.* 

Specific sub Goal 13.02. is devoted to: Integrate climate change measures into national policies, strategies and planning.

The present paper would be a research, a valuation experimentation and a design simulation devoted to fully implement "United Nations 2030 Agenda for Sustainable Development" under the Goal 13 *Take urgent action to combat climate change and its impacts*, the sub Goal 13.01. *Strengthen resilience and adaptive capacity to climate-related hazards and natural disasters in all countries* and the sub Goal 13.02. *Integrate climate change measures into national policies, strategies and planning*.

Today fossil energy consumption has increased dramatically, especially in urban areas. Buildings are among the largest consumers of energy. Recent research has shown how energy consumption in the world has increased also because air conditioning in urban buildings has increased significantly in order to reach comfortable living temperature.

Energy policies must be based on the more efficient use of energy, especially in construction, planning to regenerate existing settlements.

Consequently, common goals of individuals, people, society, economy, Institutions must be, first, the physical rehabilitation of the buildings through restoration interventions, instead of new development and novel constructions, and, second, the implementation of an ecological process of building energy structural permanent saving through bio ecological retrofitting.

#### **Research Problem**

The Planet's environmental crisis is caused, among others, by fossil energy over consumption after people metropolitan concentration: more than 50% of the population live in urbanized areas and this will rise to 66% in 2050. Consequence of over fossil energy consumption is unequivocal Climate Change in direction of Global Warming and its negative spillovers: increasing of global air and ocean temperatures; rising of global average sea level; reductions of glacier, ice and snow surfaces. The forecast for the end of the century is: temperature increases of 3 to 6 °C, extreme weather phenomena intensification, reduced levels of regular rain in various areas. The sectors that consumes this 40% of total yearly used energy are the civilian and the building industry. Contemporary

Prototype	l (m)	w (m)	h (m)	S (m²)	V (m <sup>3</sup> )
01.SuberType BAS	5,05	5,05	3,19	25,50	81,35
02.Subertype BAS + Cork	5,12	5,12	3,19	26,21	83,62

Table 1. Comparison between the BAS prototype and BAS + Cork prototype dimensions (Author's own compilation).

buildings (80% of the existing total) are mostly to blame because they have an excessive consume of energy. They consume (per unit) much more energy than historical buildings with thick walls. The metabolism of modern building is different that of historical building, which used larger thicker walls and natural materials. Consequently, it is important to decrease energy consumption specially in modern buildings.

### Aim of Research: Prototypes of Alternative Scenarios<sup>2</sup>

This research aims to verify, in advance, the possible positive impact of insulation using cork panels in terms of energy efficiency in common buildings and to estimate both initial investment costs, and the permanent saving in energy management. The scope of this research is focused on integrated ecological - energy - economic valuation of buildings. The research includes the innovative comparative test of a shelter built in two different modes of construction (usual=common versus sustainable=ecological) and the research consider two virtual different buildings. In fact, testing will not be carried out on a single case study, but on two virtual prototypes buildings which are equal in size but alternative in the materials used and then in the respective thermal behaviors. The virtual two "alternative" prototypes used are very small (Table 1), simply built units where the building energy performances can be easily checked. These are the minimum units of meters (5x5x4) that can be valued for multiple residential, tertiary and productive uses including agricultural, zootechnical and forestry. The prototypes are simplified architectures with extreme characteristics, like single-storey cubes. The use of bio cork panels is in the underlying conditions of certain energy assessment instruments (BEPSP). Use of bio cork shall constitute a general advantage for: society, economy, ecology, energy balance, all actors of the process. These prototypes, previously designed, are described below (fig. 1).

2. CRAWLEY ET ALII 2001; YILMAZ 2007; CRAWLEY ET ALII 2008; STOAKES 2009; RALLAPALLI 2010; SOUSA 2012.



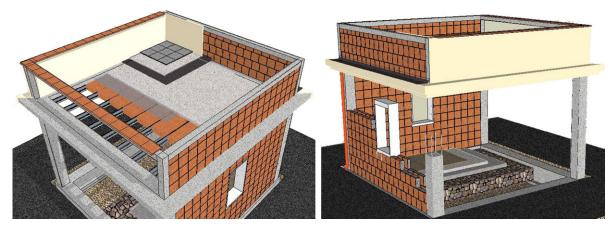


Figure 1. Prototype Building. "Common" (Business As Usual = BAS) scenario (Author's own compilation).

First Scenario. "Common" (Business as Usual = BAS)

The "Business As Usual, BAS" building units have been constructed adopting the commonly–used procedures and the materials of southern Italy. It consists of a common punctiform structure in reinforced concrete (base beam, pillars, flat roof slab) and the usual buffering in common bricks (flanked, not confined, non-cooperative).

Commonly – used (external - internal) plasters is in cement-based mortar, or in industrial hydrated lime plus cement – based mortar.

This plaster is made up of three or four layers (bridge of adhesion; plaster = rustic; civil = shaving = finish; eventual putty or smooth finishing with American metallic spatula) plus the generally synthetic color.

#### Second Scenario. Sustainable "BAS + Cork"

It is the same of BAS without plaster, unless a flat surface for panels around 1 cm. There is therefore an addition of cork panel components with a thickness of 6 cm (6+1 plaster = 7cm), both horizontal (above the floor or attic, under crawl space) than vertical (external walls) either: or during the new construction or as an ecological retrofitting of the same BAS unit.

#### Research Methodology

The research activity carried out is structured in four main steps shown below.

- The design of the two different architectures or mode of construction (buildings; units; details) in order to simulate: adoption of the components in cork; against their failure to adopt.

- The creation of a first module containing all the information machining necessary for construction, including a relative micro-economic Analyses of the Elementary Factors (EFA) such as manpower, materials, machineries.

- The market price repertoires of these factors employed.

- The estimating the total monetary costs of the resources needed for the initial investment, for the realization of two alternative buildings.

The research involves the set up of the databases which will allow the researchers to forecast:

- the different thermal behaviors of materials used in the buildings to be compared;

- the ecological footprint in terms of emissions of the different alternative prototypes.

In order to obtain scientific quantitative results this information was translated into purely monetary and financial terms of induced impacts (or not) of taking into consideration the adoption and implementation of cork panels for passivation *id est* thermal insulation and moisture condensation regulation.

There are several aspects to the impacts that the use of cork can make, the most important and the most immediate of which are physical and financial:

- the increased energy efficiency, i.e. lower energy consumption, expressed in kWh per m<sup>2</sup>, and then perpetually smaller energy bill

- the consequent increased health and sustainability of the everyday life into ecological shelter, and the more effective climatic management of buildings.

#### Compare Building Energy Performance Simation Programs, BEPSP

Research performs the valuation of energy consumption in kWh and CO<sub>2</sub> emission in kilos, per m<sup>2</sup>, per year in two different scenarios: Sustainable *versus* Common. This will be performed by means of three very different Building Energy Performance Simulation Programs, below described.

Energy Plus. (Version 8.3.0) Together with Design Builder (Version 4.5.0.178) it is one of the best known energy simulation software tool. It is a software for thermal simulation and energy diagnosis in



	Energy Plus		Terr	nus	Blumatica energy		
Scenarios	EPgl kWh/m² y	CO <sub>2</sub> Kg/m <sup>2</sup> y	EPgl kWh/m² y	CO <sub>2</sub> Kg/m <sup>2</sup> y	EPgl kWh/m² y	CO <sub>2</sub> Kg/m <sup>2</sup> y	
01.BAS	129	15	114	24	116	11	
02.BAS + cork	73	9	69	15	71	8	
Δ	-56		-45		-45		

	Energy Plus D	Termus ∆	Blumatica Energy $\Delta$
EPgl	0,44 %	-40%	-39%
CO <sub>2</sub>	0,43 %	-36%	-26%

Table 2. Comparison of output from three various simulation software tools (Author's own compilation).

Table 3. Differential (kWh/m<sup>2</sup>/ year consumption, Kg/m<sup>2</sup>/year emissions) between BAS and Bio Eco Scenarios (Author's own compilation).

dynamic building arrangements. There are external graphical interfaces, like Design Builder and others, that facilitate the creation of the thermal model of the building and the inclusion of its characteristics.

TerMus. (Version 30.001) Is an Italian software used for the thermal engineering and energy performance of buildings. Energy certification (APE-AQE), calculation of transmittance and drafting Protocol Itaca are some of the outputs of this software. It is regarded as standard (and popular) software in Italy.

Blumatica Energy. (Version 6.1) It is an accessible software that allows the planner to design the thermal insulation of buildings and the management of their energy certification.

#### Estimate of Energy Consumption and CO, Emissions of Prototypes

Estimate of energy consume kWh/m<sup>2</sup>/year were carried out on two prototypes (BAS and BAS + Cork), using the three BEPSP above cited, each having its own characteristics (Table 2).

Valuation compares energy consumption (kWh) and  $CO_2$  emissions (Kg) assesses (Tables 3-4) and compare them with the monetary costs of construction and insulating materials (Table 5). The software provided the following output regarding:– Global Primary Energy (EPgl) which demonstrates the efficiency of the building and the system used for the heating and hot water; –  $CO_2$  that the building and the systems release in the environment (Table 3).

Yearly difference in consumption is in Kwh: 3.289-1.913=1.400.

Given a 0,40 €\kWh final cost, year saving or year monetary difference is: € 560.

Scenarios	A	EPgi	EPgi	CO2	CO2
Scenarios	m²	kWh/m² y	kWh	Kg/m <sup>2</sup> y	Kg
01.BAS	25.50	129	3,289	15	382
02.BAS + cork	26.21	73	1,913	9	235
		_			
Prototype	01.BAS	02.BAS	+ cork	Δ	%
Tot €	37,156	4	40,378		08,66
Tot €\m <sup>2</sup>	1,456	2	1,540		
Tot €\m <sup>3</sup>	364		385		

Table 4. Total energy consumption (kWh) and CO<sub>2</sub> emissions (Kg) in Scenario 01 and Scenario 02 in the year (Energy Plus tool) (Author's own compilation).

Table 5. Comparison of the building costs of the 2 prototypes. Light  $\Delta$  cost of sustainability (Author's own compilation).

#### Cost of Cork in the Construction and Pay Back Time

Based on analytical and detailed estimate, this research has forecasted the financial costs involved in the construction of the two alternative scenarios (Table 5).

€ 3.221 is the difference to be paid back by saving. Following financial estimate define the pay back period.

Given different interest rate of from 4% to 2% to 0%, the light extracost for bio eco passivation of building in second scenario will be paid back in few years (Table 6).

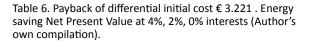
#### Results

Passivation using bio cork paneling have multiple impact.

The research carried out here shows in quantitative terms that the adoption of cork panels creates saving and a measurable positive difference in the energy and ecological management of building, even in though there is an initial higher technical cost in construction. In this way the planner can succeed in achieving multiple perpetual benefits, regarding energy saving and consequent  $CO_2$  emission reduction that can be quantified: in Case Study energy consumption, [kWh\m<sup>2</sup>\Year], in theory can be reduced from 129 to 73, the difference in saving being -44%, with conventional class improvement from F to C;  $CO_2$  emissions can be reduced from 15 to 9 kg\m<sup>2</sup>\Year, i.e. -6 minus which is - 43% (Table 4, fig. 2).



extra cost 3.221		i=4%.		saving	i=2%.		saving	i=0%.
year	saving			npy i=4%	5		npy i=2%	npy i=0%
1	590	0,9615	567,285	567,29	0,9804	578,436	578,44	590,0
2	590	0,9246	545,514	1.112,80	0,9612	567,108	1.145,54	1.180,0
3	590	0,8890	524,510	1.637,31	0,9423	555,957	1.701,50	1.770,0
4	590	0,8548	504,332	2.141,64	0,9238	545,042	2.246,54	2.360,0
5	590	0,8219	484,921	2.626,56	0,9057	534,363	2.780,91	2.950,0
6	590	0,7903	466,277	3.092,84	0,8880	523,920	3.304,83	3.540,0
7	590	0,7599	448,341	3.541,18	0,8706	513,654	3.818,48	4.130,0
8	590	0,7300	430,700	3.971,88	0,8535	503,565	4.322,05	4.720,0
9	590	0,7000	413,000	4.384,88	0,8368	493,712	4.815,76	5.310,0
10	590	0,6800	401,200	4.786,08	0,8203	483,977	5.299,73	5.900,0
11	590	0,6500	383,500	5.169,58	0,8043	474,537	5.774,27	6.490,0
12	590	0,6200	365,800	5.535,38	0,7885	465,215	6.239,49	7.080,0
13	590	0,6000	354,000	5.889,38	0,7730	456,070	6.695,56	7.670,0
14	590	0,5800	342,200	6.231,58	0,7579	447,161	7.142,72	8.260,0
15	590	0,5600	330,400	6.561,98	0,7430	438,370	7.581,09	8.850,0
16	590	0,5300	312,700	6.874,68	0,7284	429,756	8.010,84	9.440,0
17	590	0,5100	300,900	7.175,58	0,7142	421,378	8.432,22	10.030,0
18	590	0,4900	289,100	7.464,68	0,7042	415,478	8.847,70	10.620,0
19	590	0,4700	277,300	7.741,98	0,6864	404,976	9.252,68	11.210,0
20	590	0,4600	271,400	8.013,38	0,6730	397,070	9.649,75	11.800,0



Researches detected that bio eco green buildings have selling price higher (if compared to common building, no green) in the real estate market<sup>3</sup>.

Green building strategy extended at urban level allows to start the Post Carbon Historic Centers, University and City built up.

Using Cork enlarge area devoted to Cork Oak forest and enhances landscape.

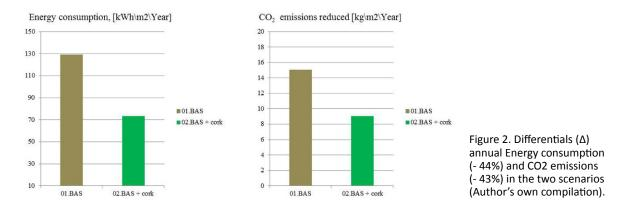
In conclusion, research shows that just the only one improvement of the cork panels adoption has several significant positive impacts even in landscape shaping<sup>4</sup>.

#### Conclusions

The comparison of the two prototypes buildings allows for a quantitative valuation of their different energy consumption, in terms of kWh, and  $CO_2$  emissions. At the same time it provides proof of the effectiveness of Cork in its application in construction as a thermo-insulating and phase retardant material. Healthiness and energy efficiency are the final goals of the Strategy. From the

4. MASSIMO ET ALII 2019.

<sup>3.</sup> MUSOLINO, MASSIMO 2013; MASSIMO 2015; MASSIMO, CEFALÀ 2016; MASSIMO *et alu* 2016; Malerba, Massimo, Musolino 2018; Del Giudice *et alu* 2019; De Paola *et alu* 2019; Malerba *et alu* 2019; Massimo *et alu* 2019; Musolino, Massimo 2019; Spampinato *et alu* 2019.



energy and economic valuation the high positive impact of the use of cork panelling (or granulated in mortar) in buildings is evident when compared to its non-adoption. The two most visible results are the consequent: lower energy consumption; lower ecological emissions. Future developments in research will valuate in multi-dimensional terms healthier indoor and outdoor environment due to mitigated pollution and geo strategic independence from the cycle of oil due to radical saving above demonstrated (it is the import substitution). All the above possess a relevant economic and ecological value. This research ascertained the very important coherence, convergence and similar outcomes of three very different "Building Energy Performance Software Program", or BEPSP, namely EnergyPlus, Termus, Blumatica.



#### Bibliography

CALABRÒ, DELLA SPINA, BEVILACQUA 2019a - F. CALABRÒ, L. DELLA SPINA, C. BEVILACQUA (eds.), New Metropolitan Perspectives. Local Knowledge and Innovation Dynamics Towards Territory Attractiveness Through the Implementation of Horizon/ E2020/Agenda2030, Springer, Cham 2019, 1. (Smart Innovation, Systems and Technologies, 2019, 100).

CALABRÒ, DELLA SPINA, BEVILACQUA 2019b - F. CALABRÒ, L. DELLA SPINA, C. BEVILACQUA (eds.), New Metropolitan Perspectives. Local Knowledge and Innovation Dynamics Towards Territory Attractiveness Through the Implementation of Horizon/ E2020/Agenda2030, Springer, Cham 2019, 2. (Smart Innovation, Systems and Technologies, 2019, 101).

CRAWLEY ET ALII 2001 - D.B. CRAWLEY ET ALII, Energy Plus: new capabilities in a whole-building energy simulation program, in Seventh International IBPSA Conference, (Rio de Janeiro, August 13-15, 2001), pp. 51-58.

CRAWLEY *ET ALII* 2008 - D.B. CRAWLEY *ET ALII*, Contrasting the capabilities of building energy performance simulation programs, in «Building and Environment», 2008, 43, pp. 661-673.

DEL GIUDICE ET ALII 2019 - V. DEL GIUDICE ET ALII, Post carbon city and real estate market: testing the dataset of Reggio Calabria market using Spline Smoothing Semiparametric Method, in CALABRÒ, DELLA SPINA, BEVILACQUA 2019a, pp. 206-214.

DE PAOLA ET ALII 2019 - P. DE PAOLA ET ALII, Isovalore maps for the spatial analysis of real estate market: a case study for a central urban area of Reggio Calabria, Italy, in CALABRÒ, DELLA SPINA, BEVILACQUA 2019a, pp. 402-410.

IPCC 1990 - INTERGOVERNMENTAL PANEL ON CLIMATE CHANGE (IPCC), *First Assessment Report (FAR)*, United Nations, New York 1990.

IPCC 1995 - INTERGOVERNMENTAL PANEL ON CLIMATE CHANGE (IPCC), Second Assessment Report (SAR), United Nations, New York 1995.

IPCC 2001 - INTERGOVERNMENTAL PANEL ON CLIMATE CHANGE (IPCC), Third Assessment Report (TAR), United Nations, New York 2001.

IPCC 2007 - INTERGOVERNMENTAL PANEL ON CLIMATE CHANGE (IPCC), Fourth Assessment Report (AR4), United Nations, New York 2007.

IPCC 2014 - INTERGOVERNMENTAL PANEL ON CLIMATE CHANGE (IPCC), Fifth Assessment Report (AR5), United Nations, New York 2014.

IPCC 2018 - INTERGOVERNMENTAL PANEL ON CLIMATE CHANGE (IPCC), Special Report on Global Warming of 1.5 C (SR15), United Nations, New York 2018.

MALERBA, MASSIMO, MUSOLINO 2018 - A. MALERBA, D.E. MASSIMO, M. MUSOLINO, Valuating historic centers to save Planet soil, in G. MONDINI ET ALII (eds.), Integrated Evaluation for the Management of Contemporary Cities: Results of Siev 2016, Springer, Berlin 2018, pp. 297-311.

MALERBA ET ALII 2019 - A. MALERBA ET ALII, Post Carbon City: building valuation and energy performance simulation programs, in CALABRÒ, DELLA SPINA, BEVILACQUA 2019b, pp. 520-531.

MASSIMO 2015 - D.E. MASSIMO, Green Building: Characteristics, Energy Implications and Environmental impacts. Case study in Reggio Calabria, Italy, in M. COLEMAN-SANDERS (ed.), Green Building and Phase Change Materials: Characteristics, Energy Implications and Environmental Impacts, Nova Science Publishers, New York 2015, pp. 71-101.

MASSIMO ET ALII 2016 - D.E. MASSIMO ET ALII, Valuation supports green university: case action at Mediterranea campus in Reggio Calabria, in «Procedia – Social and Behavioral Sciences», 2016, 223, pp. 17-24.

MASSIMO, CEFALÀ 2016 - D.E. MASSIMO, R.M. CEFALÀ, *New McaGis*, GeVaUL (Geomatic Valuation University Laboratory), Mediterranea University, Reggio Calabria 2016.

MASSIMO, MUSOLINO, MALERBA 2018 - D.E. MASSIMO, M. MUSOLINO, A. MALERBA, *Green District to save the Planet*, in G. MONDINI *ET ALII* (eds.), *Integrated Evaluation for the Management of Contemporary Cities: Results of Siev 2016*, Springer, Berlin 2018, pp. 255-269.

MASSIMO ET ALII 2019 - D.E. MASSIMO ET ALII, Geographically Weighted Regression for the post carbon city and real estate market analysis: a case study, in CALABRÒ, DELLA SPINA, BEVILACQUA 2019a, pp. 142-149.

MASSIMO ET ALII 2019 - D.E. MASSIMO ET ALII, Valuation to foster-up landscape preservation. treasuring new elements through landscape planning, in M. MISTRETTA, A. SANTINI, B. MUSSARI (eds.), La Mediterranea verso il 2030. Studi e ricerche sul patrimonoio storico e sui paessaggi antropici tra conservazione e rigenerazione, «ArcHistoR Extra», 6, supplemento di «ArcHistoR», VI (2019), 12, pp. 674-687.

MUSOLINO, MASSIMO 2013 - M. MUSOLINO, D.E. MASSIMO, Mediterranean urban landscape. Integrated strategies for sustainable retrofitting of consolidated city, in Sabiedriba, Integracija, Izglitiba, in Utopie e distopie nel mosaico paesisticoculturale. Visioni Valori Vulnerabilità, Atti della Conferenza Scientifica Internazionale IPSAPA (Udine 27-28 Giugno 2013), vol. III, Università di Udine, Udine 2013, pp. 49-60.

MUSOLINO, MASSIMO 2019 - M. MUSOLINO, D.E. MASSIMO, *Evaluation Models to Aid Choice of Investiments Regarding Building Stocks in Mediterranean Urban Landscape*, in «Agribusiness, Paesaggio & Ambiente», 2019, 22/1, pp.74-80.

RALLAPALLI 2010 - H.S. RALLAPALLI, A comparison of EnergyPlus and eQuest whole building energy simulation results for a medium sized office building, Technical report, Arizona State University 2010.

SPAMPINATO *ET ALII* 2019 - G. SPAMPINATO *ET ALII, Carbon Sequestration by Cork Oak Forests and Raw Material to Built up Post Carbon City,* in CALABRÒ, DELLA SPINA, BEVILACQUa 2019b, pp. 663-671.

SOUSA 2012 - J. SOUSA, *Energy simulation software for buildings: review and comparison*, in Proceedings of the international workshop on information technology for energy applications (IT4ENERGY 2012), (Lisbon 6-7 September 2012).

STOAKES 2009 - P.J. STOAKES, Simulation of airflow and heat transfer in buildings, M.Sc. thesis, Polytechnic Institute and State University, Virginia 2009.

YILMAZ 2007 - Z. M YILMAZ, Evaluation of energy efficient design strategies for different climatic zones, in « Energy Building», 2007, 39, pp. 306-316.